Welcome to the Ori experience

 $\sqrt{\frac{1}{2}} \times \sqrt{2}$







We're freeing space from the floor plan



Making room for everyone

With Ori you can live how you want, without giving up storage and room to move. Inspired by the transformational designs of origami, Ori Smart Space Technology moves with you to create space on demand. A walk-in closet that's there when you need it, gone when you don't. A studio that fits three rooms in one. With Ori, homes are unbound by rules.



Effortless Living



Flexible

Control in the way that suits you in the moment.



Efficient

Multiplies functionality of space, whisperquiet, energy efficient.



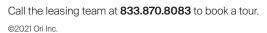
Simple

Quick install, not permanently attached, plugs in to standard electrical outlet.



Safe

Obstacle protection, manual power-loss mode, safety certified.







The Studio with 3 Rooms

Flexible and freeing, the Ori Studio creates three rooms within one — moving with you as you move through your day, revealing storage, living space and privacy as you need it. Explore three rooms in one smart space.



3 simple ways to operate



Touch controlled

The Ori Square lets you effortlessly move the unit at the touch of a button.



App controlled

Ori app for digital remote + service.



Voice controlled

Amazon Alexa and Google Home compatible.



Configurations



Media Center

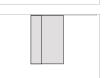
Hide away your bedroom and embrace a large living area with a large screen media center.





Room Divider

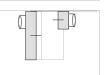
Divides the room into two separate zones so you can work, play or chill out.





Dining Table | Home Office

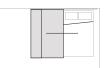
Easy slide out table can be used to host friends or as a home office set up.





Bedroom

Full-size bed on demand.





Walk In Closet

Access your essentials then hide them away with the closet mode.





Storage

The entire unit has 101 cubic ft. of storage space for all your living needs.







Less clutter More room for you

Home storage on-demand, divides space when you want privacy. The Ori Pocket Closet has space for every season, a multi-purpose desk that powers your productivity and a media center when you want to shutdown. On-call for when you need it, tucks away when you don't - an effortless way to moves with you throughout your day.



3 simple ways to operate



Touch controlled

The Ori Square lets you effortlessly move the unit at the touch of a button.



App controlled

Ori app for digital remote + service.



Voice controlled

Amazon Alexa and Google Home compatible.



Configurations

The space to keep the things that make you who you are. Offer an on demand walk-in closet, room division, and storage space.

The home office...



...that helps you get dressed.


















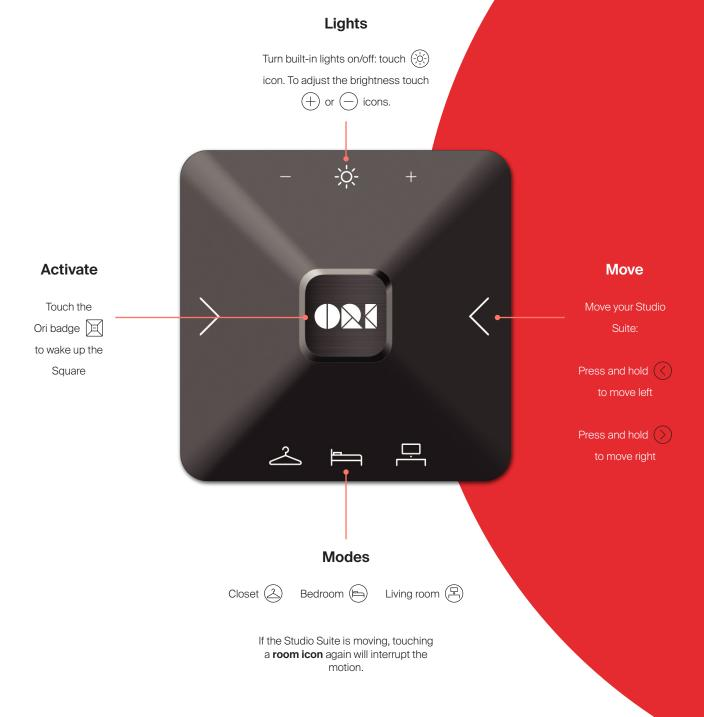






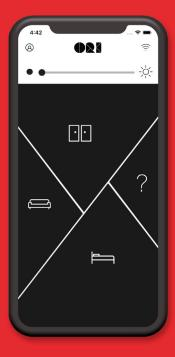
Using the Square

Using the Ori Square is simple and intuitive



Setting up remote controls

Using the Ori App, WiFi, and Voice Commands



- Download the Ori app from the App Store (iOS) or Google Play Store (Android).
- 2. Open the app.
- 3. Create your Ori account and log in.
- 4. Follow the steps to connect your Studio Suite to your WiFi.
- 5. Now you can use your phone as a remote control and unlock new features!
- 6. Enable voice commands in your home assistant.



Google Home

Say "Hey Google, talk to Ori." Then use the Google Home app to connect to your Ori account. Use the same username and password you used in the Ori

Amazon Alexa

Either say "Alexa, activate Ori" or search for the Ori skill in the Alexa app. Then use the Alexa app to connect to your Ori account. Use the same username and password you used in the Ori app.

Find the complete list of available commands at **oriliving.com/voicecommands**

