# LIVING WITH LIBERTY

## YOUR HOME GUIDE



# TABLE OF CONTENTS

	WELCOME HOME	3
	Letter from the RVP	4
	Our Mission and Promise	5
	YOUR COMMUNITY	6
	Region/District Information	7
	MAINTENANCE OVERVIEW	8
	Requesting Maintenance	9
	Resident App	10
	Home Maintenance Troubleshooting & Tips	11
	LMH Initiated Maintenance Requests	13
	Household Hazardous Waste	15
	Energy Conservation	17
	Resident Energy Conservation Program	22
	RESIDENT SERVICES	23
	We Want to Hear From You	24
	3-Step Resolution Process	25
	Resident Events & Community Programming	26
	Community Rewards	27
	Liberty's Little Libraries	28
	Tenant Bill of Rights	29
	Red Flag Notifications	30
	Renters Insurance	31
	Disaster Preparedness	32
	Window Safety	33
	Local Resources	34
5	MOVING OUT	35
	Move-Out Reminders and Tips	36
	Liberty Military Housing Locations	38



# WELCOME HOME



## LETTER FROM THE RVP

On behalf of the Liberty Military Housing team, I'm excited to welcome you to our community. For over 20 years, we've provided military families like yours with quality home environments in vibrant communities. We can assist you and your family with anything you need to settle into your new home.

We hope that you will use this guide as a resource to make your transition easier. In this guide, you'll find answers to common questions about community events, amenity hours, and so much more. Please feel free to contact us if you cannot find the answers to your questions in this Living with Liberty guide.

Many of our team members are veterans or members of a military family, and we know what it's like to have to move and restart your life someplace new. Liberty hosts free events every month geared toward connecting with your neighbors. Our community events provide valuable resources for you and your family to explore everything Liberty Military Housing offers.

We know your military life needs to be flexible and practical, so we've created several convenient ways for you to contact our team. Download the Liberty Military Housing Resident App, connect with us on social media, or stop by the office. We're always here to help.

We're thrilled to welcome you to your new community. We are committed to doing all we can to make your experience with Liberty Military Housing is a positive one.



Jill Dorflinger

Regional Vice President Liberty Military Housing

## **OUR MISSION**

At Liberty Military Housing, our mission is to provide military families with exemplary service in a quality home environment, employees with unparalleled opportunities for personal and professional development, and military partners with quality homes and vibrant neighborhoods.

## **OUR CORE VALUES**



#### **BALANCE**

We all take the responsibility for creating and maintaining a healthy work-life balance for ourselves and each other.



#### COMMUNICATION

Our interactions with each other are respectful. We listen with an open mind, provide honest feedback, and are receptive to new ideas.



#### **COMMITMENT**

We passionately strive each day to deliver on our mission to serve our residents, our partners, and each other.



#### **EMPOWERMENT**

Each of us is encouraged to take initiative and ownership and make good business decisions in the best interest of those we serve.



#### **INTEGRITY**

We are honest and truthful, we do what is right. Always.



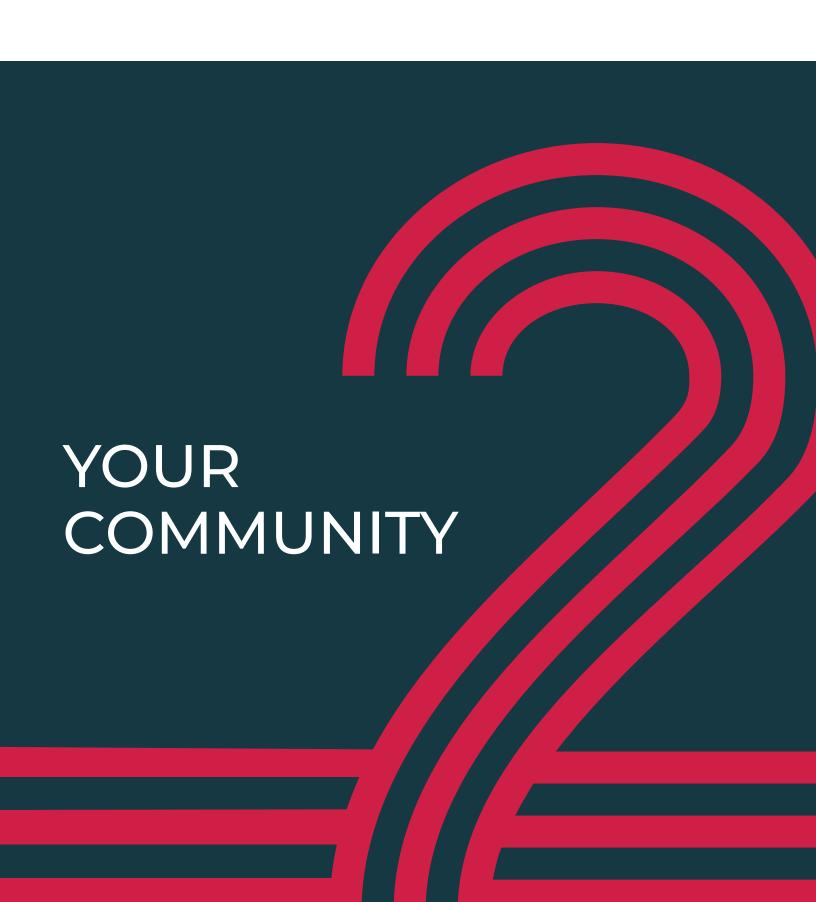
#### **RESPECT**

We strive to treat others as we would like to be treated.

Living with Liberty // 5

Liberty Military Housing





## WELCOME TO VISTA DEL SOL

#### **ADDRESS**

5900 Desert Knoll Avenue Twentynine Palms, CA 92277

#### **PHONE**

760-361-61588

#### **EMAIL**

VistaDelSol@LiveLMH.com

#### **OFFICE HOURS**

Monday - Friday: 8:30 AM-5:30 PM Saturday: 9:00 AM-5:00 PM Sunday: Closed



#### **PLAY AREAS**

There are twelve tot lots & playgrounds located throughout the district, as well as five basketball sport courts.

#### **SWIMMING POOLS**

Our two community pool areas are located behind the district office and in the center of the Joe Davis Community. The pool areas are open seasonally from around Memorial Day until Labor Day each year.

#### **CLUBHOUSE & GAME ROOM**

Your clubhouse is located inside the district office community center and is available for reservation. The fitness center & game room is located inside the district office and is accessible via a key fob from 6:00 AM - 10:00 PM.

#### **TRASH & RECYCLE DAYS**

Your trash and recycling collection day is **Friday**. Please have your containers out for curbside pickup by 7:00 AM. Please call the district office to schedule a bulk pick-up.

#### **DOG PARK**

Your dog park is located behind the district office.

#### LITTLE LIBRARY

Your little libraries are located outside the district office and near the entrance of the Joe Davis Community by the mailboxes.

#### **IMPORTANT PHONE NUMBERS**

Vista Del Sol District Office: 760-361-6158

General Management Office: 760-400-8179

**Government Housing Office:** 760-830-6611 Liberty At Your Service Maintenance

Hotline: 888-578-4141

**San Bernardino County Animal Control:** 

1-800-472-5609

**San Bernardino County Police:** 760-366-4175

**CABLE/INTERNET PROVIDERS** 

Spectrum: 833-267-6094

#### **PEST CONTROL**

Full Shield Pest Control services our area as needed. Please contact the district office to obtain preparation instructions and schedule the service request for your home.

#### **FREQUENTLY USED WEBSITES**

Maintenance Portal
Service Survey





# LIBERTY AT YOUR SERVICE

#### **REQUESTING MAINTENANCE**

At Liberty Military Housing, we know that your busy lifestyle needs plenty of options, especially when it comes to requesting a repair in your home.

We are proud to offer multiple ways that you can connect with us.

If you are in need of assistance, you can reach us in one of the following ways:



#### Option 1

Resident App Liberty at Your Service



#### Option 2

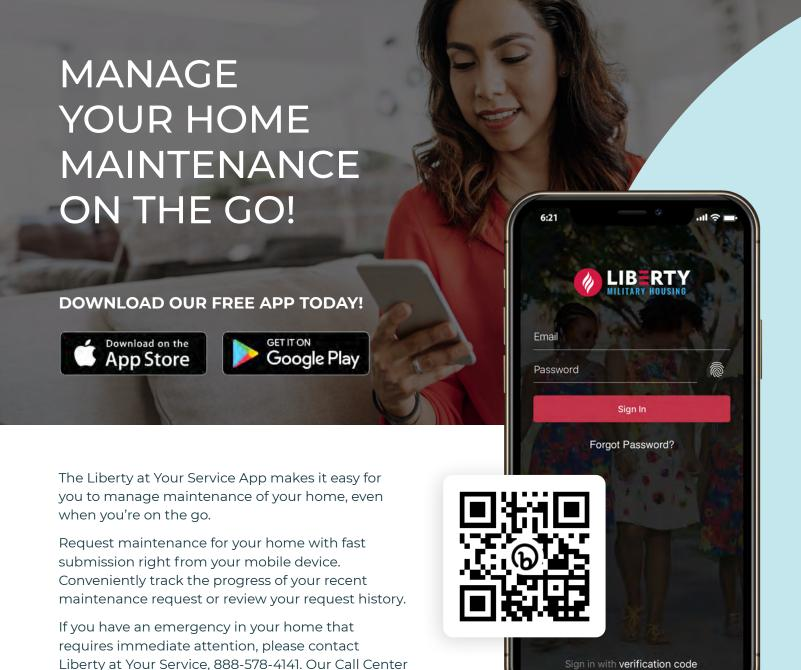
Resident Portal LMHResidents.com



#### Option 3

Call Center team members are available 24/7, including holidays and weekends. **888-578-4141** 





#### LIBERTY MILITARY RESIDENT APP FEATURES

(Options vary based on each community.)



maintenance emergency.

team is available 24/7 to assist should you have a

#### **FAST SUBMISSION**

Easily submit maintenance request directly from your mobile device.



#### **ATTACH PHOTOS**

Quickly attach photos and voice memos to your maintenance request.



#### TRACK REQUESTS

Track the progress of your recent maintenance request or review your request history.



#### **Permission to Enter**

Permission to Enter (PTE) gives our service technicians permission to enter your home in the event you can't be there to greet them yourself.

When you give us PTE, it's easy to streamline your life and your busy schedule. PTE means we can respond to your requests more quickly, which helps resolve your issue faster. Plus, you won't have to worry about rearranging your schedule to accommodate our team.

Currently, our Liberty at Your Service Resident Portal and Resident App both default to "Yes," giving our team PTE.

If you have questions about PTE, we're here to help. Please call your district office or reach out to us on social media.

#### **Routine Service Requests**

Our goal is to provide exemplary service at every possible opportunity. To best serve you, we ask you keep the following in mind.



Make sure all interior doors are unlocked.



Ensure all pets are secure.



Remember, we are unable to enter the home if minors are home alone.

#### Points to remember:

- If you've given our team PTE, our goal is to respond to your request as quickly as possible.
- Without PTE, your service request might be delayed.
- Requesting an appointment means you'll receive a call from our team to confirm a day and time that you can expect us.
- If we happen to miss you, we'll leave a door hanger letting you know the best way to reach us.
- We know that authorizing PTE might raise some questions. We're here to listen and talk through this decision with you. We're always here to help however we can.

#### **Emergency and Urgent Service Requests**

We want to respond to emergency and urgent service requests as quickly as possible. Our general protocol for routine requests applies to emergency and urgent service requests. That means we ask that you secure all pets before we arrive, and a person 18 years or older will need to be home to greet our team.

If your home needs emergency service, we will work to complete your request as quickly as possible. An LMH team member will contact you via phone before arriving.

Here are other tips to keep in mind:

- All rooms our team might need to enter must be unlocked.
- If you haven't authorized PTE for our team, our goal is to respond as quickly as we can to your request. However, if you're not home at time of our arrival, we'll leave a door hanger letting you know the next steps to reach us.

#### **Outages: Power, Water, Utility**

We know that power, water, and utility outages can cause significant disruptions to your family's schedule, so we do all we can to keep you informed. Once we are aware of an outage, you'll receive a text or email via our RedFlag Notification system to the email address or phone number we have on file.

If an outage occurs in your home, please contact Liberty at Your Service, 888-578-4141, as quickly as possible. Team members are available 24/7 to take your call.

It's important that you know where to go for the latest information, since we don't post updates on our social media channels.

Want to check the status of your service request? Visit our Resident App or Resident Portal.



Liberty Military Housing Resident App



Resident Portal LMHResidents.com





# LMH INITIATED MAINTENANCE REQUESTS

There are certain repairs, replacements, inspections, and maintenance events the district office is required to perform on behalf of Liberty Military Housing (LMH).

Our team makes every effort to ensure that scheduled maintenance will be completed with minimal inconvenience to you and your family.

Please remember that you're unable to refuse entry to your home if you've been given advanced notice. For more information, we invite you to review the Tenant Bill of Rights.

If you refuse entrance, our team members and vendors are authorized to enter your home when you're not at the residence to perform the scheduled maintenance. If you have questions about any upcoming scheduled maintenance, we're always here to help.

#### **Grounds Maintenance**

LMH provides regular maintenance in the common areas of your community, including recreational areas. Lawn maintenance may include the periodic use of fertilizer and herbicides. You will be provided with a notice of any upcoming fertilization/herbicide treatment. To ensure our community stays safe and healthy, we ask that you remove all animals and refrain from using shared spaces until treatment is complete. If applicable, we might also ask that you remove lawn furniture so that your yard may be treated.

In some communities, you will be responsible for maintaining your lawn. Lawn maintenance may include mowing, raking, weeding, trimming shrubbery, and other routine maintenance. Weekly mowing is recommended. We are aware that not every family might have access to the tools needed to perform landscaping maintenance, and we are happy to talk through alternative options with you.



#### You are welcome to:

- Add plants and flowers in pots.
- Use plant food for indoor plants and seasonal fertilizer for annuals, perennials, and fenced backyard areas.



#### Please do not:

- Store unused fertilizers or herbicides in or on the property; or
- Remove any plants, shrubs, trees, or other ground covering without written permission from your district office.
- Plant in landscape beds.

#### **Annual Preventative Maintenance**

Each year, your home will receive a Preventative Maintenance Inspection by a LMH team member.

Preventative Maintenance Inspections (PMI's) play an important role in assisting Liberty Military Housing with maintaining your home. They can often identify and head off small issues before they turn into bigger problems and help keep the various equipment and systems in the home running properly.

During PMI's, an LMH team member will perform an interior and exterior inspection of your home following a detailed checklist. They may perform routine maintenance items like replacing HVAC filters on the spot.

Depending on the home, a PMI could take one to three hours and we recognize that this could cause a disruption to your routine or schedule. In order to help you plan accordingly, Liberty Military Housing will provide you with advance notice of your PMI.

Once the PMI is complete, a LMH team member will discuss any work that needs to be completed as a result of the inspection and LMH will schedule any follow-up visits that may be needed to complete the identified items.

Preventative maintenance is an excellent way for LMH to identify small issues before they become bigger issues and a disruption to our residents.

Questions? Reach out - we're here to help.

#### **Pest Control**

Liberty Military Housing provides pest control services with licensed and bonded pest control companies to perform all interior and exterior pest treatments for your home.

#### Important Notes:

- For interior treatments, we might ask that you and your animals vacate the premises while the work is being performed.
- Depending on the treatment, we might ask that you remove all contents from cabinets and drawers.
- It is important that you follow all guidance from the pest control company. This might include lifestyle changes like not leaving out pet food.
- Pest control doesn't have to be overwhelming or complicated. If you have questions, we're here to help you get the answers you need.

# HOUSEHOLD HAZARDOUS WASTE

Liberty Military Housing strongly encourages residents to properly dispose of household hazardous waste to protect their family's health and the environment.

Please note your weekly trash service does not include the disposal of household hazardous waste.

#### What Is Household Hazardous Waste (HHW)?

Household hazardous waste (HHW) is any unwanted household product labeled as:







Flammable



Reactive



**Toxic** 

Adhesives, Glues, Resins • Aerosol Cans • All Batteries (Nicad, Button, Lithium, Car) • Automotive Filters • Automotive Fluids (Antifreeze, Brake, Transmission) • Chemistry Sets • Cleaners, Spot Removers • Compressed Gas (Propane Tanks) • Electronics (TVs, Computers, Circuit Boards) Fluorescent Lights (Tubes and Bulbs) • Paints, Stains, Thinners, & Strippers • Poisons, Insecticides, Weed Killers, Pesticides • Photo Chemicals • Solvents & Varnishes • Used Motor Oil Waste Fuels (Kerosene, Gasoline)

#### How can HHW affect me or the environment?

When it rains, surface water flows across driveways, streets, and lawns. Oil and other toxic fluids can enter the storm drain system and go directly into waterways without treatment. This runoff carries pollutants through the surface drain system.

If not properly disposed of, HHW can have a negative effect on wildlife habitats, outdoor recreation, and our water supply.



#### HELP PREVENT GROUNDWATER CONTAMINATION

Do not allow these substances to wash into street gutters.







**Cleaners** 



**Paint** 



**Solvents** 

# Help protect the environment by keeping the following in mind.

- Never dump household waste. Find out where to dispose of it here.
- Keep HHW and other hazardous materials away from children.
- Don't place waste in garbage bags.
- Sort and pack paint, pesticides, and household cleaners separately.
- · Never mix chemicals.
- Tighten caps and lids.
- · Keep materials in original containers.
- Store hazardous materials in sturdy, upright boxes and padding to avoid spills.
- Never smoke while handling hazardous materials.

# Federal and state regulations prohibit the disposal of HHW into the trash.

- Residents may not change automotive fluids at their homes. Please go to the Skills Center or Automotive Service Center on your installation.
- Residents who abandon or drop off HHW on a Liberty Military Housing property may be subject to disposal fees.



WE APPRECIATE
YOUR EFFORTS
TO KEEP OUR
WATERWAYS AND
COMMUNITY CLEAN.



## **ENERGY CONSERVATION**

Did you know we aim to reward our residents who practice energy conservation and teach others how to conserve? We also want to ensure that your essential needs are met in the most environmentally responsible way.

To meet our conservation goals, we ask that you do your part. Please help provide improvements to your community by pitching in to save on individual energy costs.

Did you know that simple conservation techniques like turning off a faucet when not in use can help divert less water from our waterways?

Your utility usage is tracked through the Department of Defense Resident Energy Conservation Program (RECP). If you use more energy than your neighbors, you might be required to pay for the increased energy consumption. Find out more about the resident energy conservation program at <u>Libertyrecp.com</u>.

We're all stewards of our planet, and we should all make our best effort to avoid wasting natural resources.

#### **Conservation Tips**

Even in your rental home, there are plenty of things you can do to help lower your overall energy usage. Take a look at these tips to help you make energy-conscious choices and stay comfortable in your space all year long.

#### **Dishwasher Efficiency**

- Make sure your dishwasher is full before you run it.
- Allow your dishes to air dry.
- If you wash dishes by hand, fill the sink with water instead of letting the water run. Rinse with cold water.



TIP: Put rugs down on hard surface floors. Rugs help insulate your home in the winter, keeping more of that much-needed warm air inside where it belongs.

#### **Washer and Dryers**

- Wash full loads, and use cold water whenever possible.
- Dry full loads on the lowest setting. Make sure to clean the lint filter after each load.
- Most materials only need a 10–15-minute wash cycle to get them clean. Over-washing can cause your clothes to wear out faster.

#### **Lighting and Small Electronics**

- Install energy-saving CFL or LED bulbs. Both use less energy than incandescent bulbs.
- Turn off lights when not needed, especially in unoccupied areas.
- Household electronics draw power from outlets, even when they're
  not in use. Energy-saving smart power strips shut down appliances
  that have gone into standby mode and help you cut down on
  phantom-load costs, so you save energy and money.
- If you don't use power strips, try to get in the habit of unplugging or turning off electronics when not in use.

#### Refrigerators

- Refrigerators account for as much as 13.7% of total household energy use. To increase your energy savings, set your fridge to 37°F and your freezer to 3°F.
- Only open your refrigerator door long enough to get the food you want.
- Allow leftovers to cool before storing in the refrigerator or freezer.
   Be sure to follow safe food handling guidelines.



#### Did you know?

You can save up to 10% on your heating and cooling bills each year just by turning your thermostat down by 7–10 degrees for 8 hours a day.



#### Stove

- Defrost foods in the microwave before putting in the oven or cooking on the stove.
- Conserve energy by using your stove's small burners for small pots and large burners for large pots.
- Cover pots to shorten cooking time.



TIP: Bake with glass or ceramic instead of metal. Glass and ceramic conduct heat better than metal, so you can set the oven temperature as much as 25°F lower, helping cut down on energy costs.

#### **Water Conservation**

- Regularly check toilets and faucets for leaks. Report any leaks to Liberty Military Housing as soon as possible.
- Make sure faucets are shut off properly when not in use.
- Always use a flow-controlling nozzle spray device with outdoor hoses.
- Try to limit shower times. Showers use a lot of water, and limiting the amount of time each person spends in the shower can cut down on energy costs.
- If a toilet or faucet is running constantly, submit a service request to Liberty at Your Service as soon as possible.



TIP: Did you know that plug-in-style air fresheners can cause your electricity bill to increase? That's because a heating fan inside the device runs constantly. Conserve energy and explore other air-freshening options instead.





Seventy-five percent of the energy required to wash a load of clothes actually goes to getting that water warm.

Living with Liberty // 19 Liberty Military Housing

# TIPS TO KEEP YOUR AIR CONDITIONER WORKING WELL

Warm weather means that your air conditioner (AC) has to work hard to keep your home at a comfortable temperature. The more significant the difference between outside and inside temperatures, the harder your AC has to work. Here are some tips to keep your AC functioning correctly all season long.

#### QUICK TIPS TO MAXIMIZE YOUR AIR CONDITIONER



**Start Early.** The AC needs to be turned on early in the day before the outside temperature begins to rise and the home begins to heat up. If you turn your AC on when the home is already hot, it can take several hours to cool it back down to a comfortable level. Avoid setting your thermostat at a colder setting than normal when you first turn on your AC. It will not cool your home any faster.



**Replace air filters regularly.** Poor airflow caused by dirty filters encourages AC systems to overheat and shut down. Dirty air filters can also cause AC systems to freeze up.



Close your blinds during the day. This is especially important for windows that face south or west. This will greatly reduce the extra heat that is caused by the sun's heat coming through the windows.



**AC units are designed to cool the air 15–20°F** from the outside temperature. If it is 90°F outside, your AC is working correctly if your home is 70–75°F.



**Close all exterior doors and windows** when the AC is on.



Keep the thermostat at a reasonable temperature, no matter the temperature outside. At low temps, ice or frost can form on the coils or the piping of your AC unit. Setting your thermostat low can increase the chances for condensation on ducts and registers.



The U.S. Department of Energy recommends setting your thermostat to 78°F during the summer months.



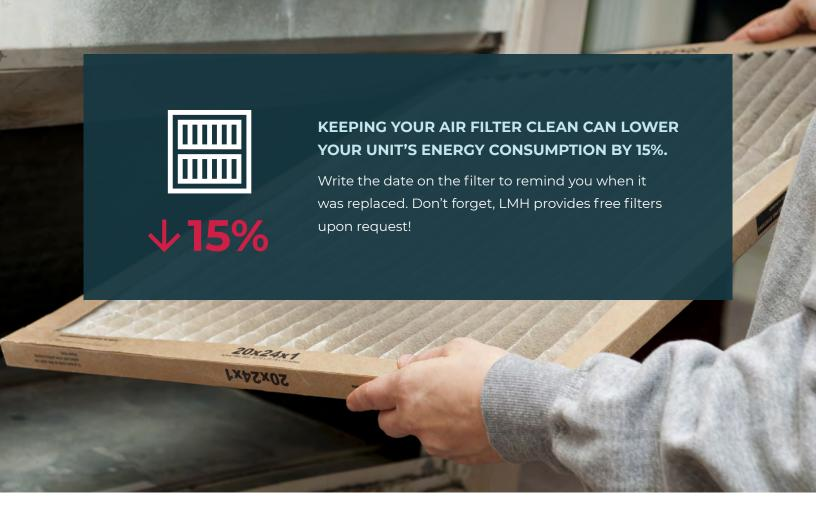
**Using a ceiling fan** to circulate air allows you to raise the thermostat setting by 4°F. Be sure to set your ceiling fan to spin in a counterclockwise direction for the best summer use and clockwise direction for winter.



When you shower or take a bath, **use the bathroom fan** to remove heat and humidity from your home.



**Avoid placing lamps or TVs near the AC thermostat.** The thermostat senses heat from these types of appliances, which can cause the AC to run longer than necessary.



#### **DID YOU KNOW?**

All air conditioners (ACs) operate under the same basic premise. ACs remove heat and humidity from indoor air. Then, cooled air is returned to indoor spaces, transferring unwanted heat and and humidity outside.

There are three major components to an air conditioner: a compressor, a condenser coil, and an evaporator coil. These components work together to convert refrigerant from gas to liquid and back again.

Fans move the air and have two settings: auto and on.

In auto mode, the AC moves air only when the cooling part of the unit is running. When the air inside your home reaches the target temperature, the AC shuts off both the cooling and the fan functions.

In fan mode, the fan keeps running continuously even when the cooling component shuts off.

Toggling the fan to the "on" position causes it to run continuously, which means air is constantly flowing through your air conditioning system. In turn, this could be releasing unwanted moisture into the air, resulting in a more humid home environment.

Source: Energy.gov

## WHAT IS RECP?

#### GOOD FOR YOU, GOOD FOR EVERYONE

Energy conservation is important to the nation and our military. The Resident Energy Conservation Program (RECP) was created by the Department of Defense to help reduce energy consumption. By encouraging and incentivizing energy conservation for families living in privatized family housing, RECP helps to save energy and money, and those savings are then reinvested into your community.





#### How does the RECP program work?

To encourage energy conservation, each home is metered for electricity. Residents receive a monthly electricity consumption statement so they are fully informed about their energy usage and habits.

The RECP initiative is currently suspended, but military families are still receiving mock bills that show energy consumption compared to the usage target for like-type homes. During this mock billing period, you will not be responsible for any overages on your mock bill nor qualify for any rebates.

<u>Click here</u> to view the CNIC Sec. of Defense statement regarding the temporary suspension of the RECP Program.

To learn more about RECP, visit Libertyrecp.com.

#### Bene ts o RECP:



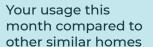
Residents earn rebates if they use less electricity than the amounts identified in a normal usage band.




Monitoring usage offers families the chance to see how their conservation can benefit their community.



Reduced project costs allow for future improvements to LMH housing and communities.



Sample credit or balance



\*Mock billing, no payments are due. Bill is shown for illustrative purposes only and is subject to change.



# RESIDENT SERVICES



#### Overview

When you're an LMH resident, you have a voice. To make sure your voice is heard, we've created multiple ways for you to give us feedback. Our goal is to provide you and your family with exceptional service each time you interact with our team.

We're fortunate to play such a role in supporting you and your family. It's a tremendous responsibility and one that our team takes great pride in fulfilling every day.

Your feedback is an integral part of helping us achieve our goals.

#### **SatisFacts Survey**

Surveys help us understand what we're doing right and where we can improve. Expect a survey in your inbox when you move in, once maintenance is completed in your home, and when you move out.

Your feedback is essential in helping us provide the best possible service and communities for military families. Each time you complete a survey, you are entered into a drawing for a chance to win \$500!

#### **Annual Tenant Satisfaction Survey**

The annual Tenant Satisfaction Survey (TSS), conducted by a third party, is sent out by the Department of Defence (DoD). This survey serves as an outlet for military families to express their satisfaction when living in military housing and focuses on three areas of satisfaction: overall, property, and service satisfaction. The survey is distributed to families living in military housing. Together with the DoD, Liberty Military Housing reviews survey feedback to help identify issues, implement corrective actions, and measure satisfaction.

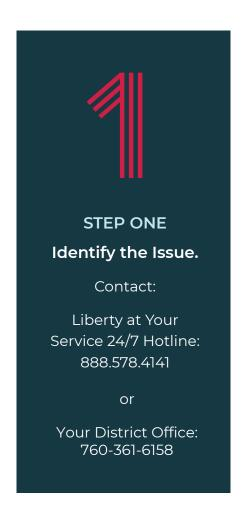
Survey responses are anonymous unless you choose to add your contact information. Residents are encouraged to complete surveys annually. All feedback is valuable, and it is an excellent way to enhance and improve the LMH experience.

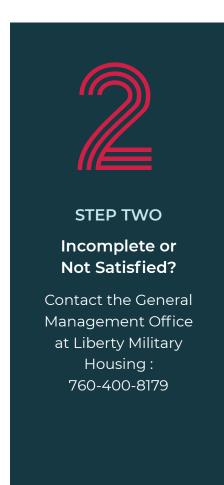
# 3-STEP RESOLUTION PROCESS

# THREE-STEP PROCESS FOR RESIDENT CONCERNS

We are committed to making your living experience with Liberty Military Housing exceptional. Our team is dedicated to ensuring that all feedback and concerns are resolved in a timely manner. If you have a concern, we want to hear about it.

Thank you for choosing to live with Liberty.









# **COMMUNITY EVENTS**

Liberty Military Housing is dedicated to enhancing the quality of life and creating an exceptional experience for our military families. Throughout the year, LMH hosts events and programs throughout our communities.

Get to know your community, meet your neighbors, and create lasting family memories in the process. We've partnered with other military-centric organizations to bring you and your family additional programs and opportunities.

Here at LMH, we honor and appreciate all the service and sacrifice of military families.

Resident Advisory Board Program ((RAB))

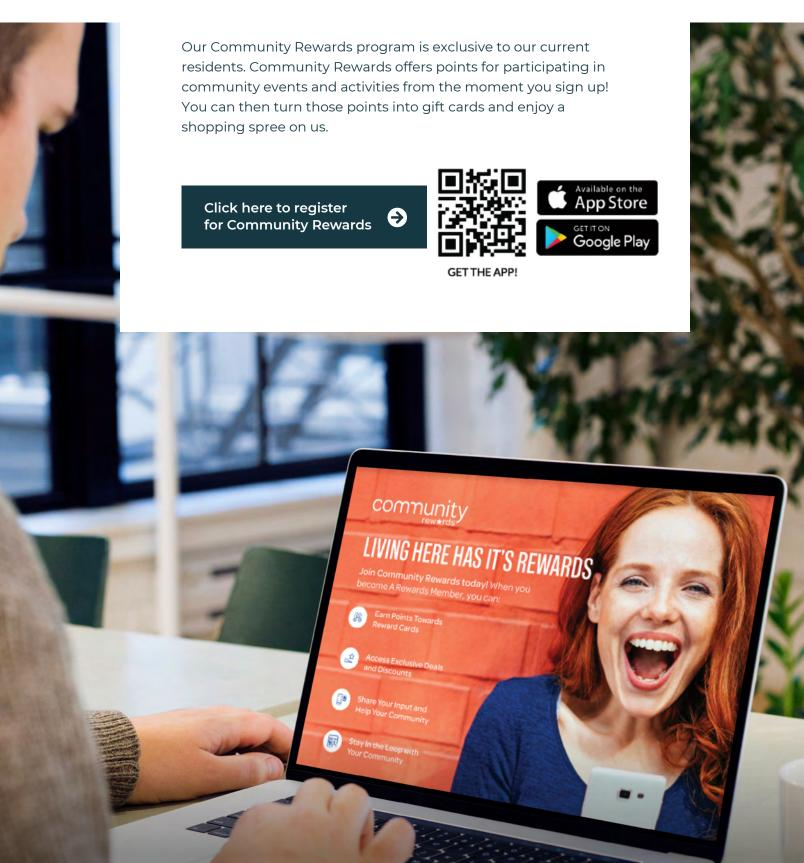
What is RAB? RAB stands for Resident Advisory Board. They are resident volunteers who will assist Liberty Military Housing with resident communications and events.

Are you interested in joining this program? Please contact your district office!

## **COMMUNITY REWARDS**

Liberty Military Housing







At Liberty Military Housing, we believe that connecting our military families with essential resources strengthens individuals and allows the military community to flourish. **One such resource is access to books.** 

Placing books in the hands of our military families can cultivate literacy and create a foundation for lifelong learning.

For these reasons and many others, LMH has committed to increasing book access for residents across our communities through the launch of Liberty's Little Libraries.

Through **Liberty's Little Libraries**, each community at LMH will have access to a free little library where residents can borrow books, read books, and share books.

Visit your Vista Del Sol District Little Library in front of the district office and at the entrance of the Joe Davis Community



#### **DID YOU KNOW?**

A study from the American Academy of Pediatrics found astrong correlation between parents reading to their children and those same children having high levels of language development at earlier ages.



balances that mandates how military tenants can be treated. It also ensures that military tenants receive quality housing and fair treatment from Military Housing Privatization Initiative (MHPI) partner companies.

All residents of privatized military housing are afforded protections under their tenant lease and federal, state, and local residential landlord and tenant law. The Tenant Bill of Rights affects all military families living in privatized housing areas, so it's important that you know what's covered in the bill. These are your rights, and you are allowed to speak up about them.



For more information on the Tenant Bill of Rights, please visit the Department of Defense Tenant Bill of Rights resource page and the Resident Responsibility page.





#### **UPDATE YOUR CONTACT INFORMATION TODAY**

#### Liberty Military Housing has partnered with RedFlag to ensure everyone in our community is alerted to emergencies.

RedFlag alerts are issued to keep you informed about severe weather, office closures, power outages, or other events that may severely impact your community.

# ABOUT REDFLAG NOTIFICATIONS

- You can receive RedFlag notifications via text message, email, or phone.
- All texts will be from 444222. Emails will be from LMHCallCenter@LiveLMH.com, and phone calls will be from a specific company number.
- Messages will be filtered based on your subscriber information, so you only receive messages or information that is relevant to you.
- We send RedFlag notifications to all U.S.-based subscribers.

#### WHAT WE NEED FROM YOU

Make sure your district office has up-todate information for everyone in your household who may need to receive alerts. Notifications will be sent to the most recent contact numbers on file.





# RENTERS INSURANCE NEED NOT BE OVERLY COMPLEX OR DIFFICULT TO PURCHASE.

Renters insurance is designed to help families in rented residences. Like an auto insurance policy, a renters insurance policy provides coverage when an unexpected event occurs. A typical policy includes three types of coverage that can protect your personal possessions and your living arrangements after a covered loss.

# Renters insurance can provide coverage for the following:

- Belongings in the event of a fire or break-in.
- Personal liability and medical payment coverage in the event someone is injured in the policyholder's home.
- Cost of food, lodging, and other expenses if the home becomes unlivable due to damage caused by a family member.

These phone numbers and websites are provided for reference only and are not endorsed by LMH.



Allstate 800-255-7825



Geico 800-207-7847



State Farm 800-732-5246




USAA 800-534-8722

# DISASTER PREPAREDNESS

#### **BE IN THE KNOW**

Disaster preparedness helps you and your family design effective and realistic disaster plans. Liberty Military Housing encourages all families to make a disaster prep plan to be as prepared as possible for the unexpected.





#### **RedFlag Noti cations**

Make sure all contact information for the adults in your household is up-to-date in our system. This ensures you receive notifications from our emergency alert system, **RedFlag**. Please ensure your contact information is up-to-date so that our team can contact you in the case of an emergency. If you need to update your information, give us a call. We're here to help.



#### **Extended Time Away from Your Home**

Notify your district office if you plan to be away from home for an extended period of time so the office knows who's home during an emergency situation.



#### **Preparedness Blog**

Visit our <u>blog</u> frequently for posts relating to emergency preparedness.



#### **Installation & Local Government Alerts:**

Ensure your family is signed up to receive installation or local government emergency notifications. Visit <u>Ready.gov</u> for more information and tips.



#### **Tips & Information**

Visit <u>FEMA's website</u> for additional disaster preparedness resources.



The safety and well-being of our residents remain top priorities for Liberty Military Housing. Together with our government partners, we want to educate residents on the importance of window safety.



Always watch children at play.



Close and lock all windows within a child's reach.



Keep anything children can climb on away from windows.



Window screens keep bugs out, not children in.



In case of emergency, be sure windows are not blocked and can be opened easily from the inside.



Have an emergency escape plan that every family member knows.

#### **Additional Resources:**

- Visit the National Safety Council's Window Safety Task Force <u>resource page</u>.
- Hear one family's story and how they are influencing safety changes to help prevent future window falls at <u>Window Safety Video</u>





# LIBERTY PARTNERS AT YOUR FINGERTIPS

LOCAL RESOURCES FOR MILITARY FAMILIES

#### National Domestic Violence Hotline

800-799-7233 or TTY 800-787-3224 www.thehotline.org

#### Military Health System (MHS) Nurse Advice Line

800-TRICARE (874-2273) | Option 1 www.MHSNurseAdviceLine.com

#### Military One Source

800-342-9624

#### **SAMHSA Disaster Distress Helpline**

Get support regarding your anxiety or stress by speaking to a trained counselor 24/7, 365 days a year. Call or text 800-985-5990.

#### **Veterans Crisis Line**

Call 800-273-TALK (8255), visit the Veterans Crisis Line, or text 838255

#### **Blue Star Families**

www.bluestarfam.org

#### **Navy-Marine Corps Relief Society**

www.nmcrs.org/locations/entry/san-diego 619-767-6800

#### **ASYMCA Armed Services YMCA**

760-830-7481 www.asymca.org 29palms

#### 29 Palms Community Food Pantry

760-361-3663

#### The Military Spouses' Association - 29 Palms

www.msa29palms.org

#### **American Friends of Our Armed Forces**

(760) 340-0392 www.afafusa.com

#### 29 Palms Toys for Tots

(760) 660-6456 29-palms-ca.toysfortots.org

#### Reach Out Morongo Basin

760-361-1410 ReachOutMB.org

#### **SOS Ride**

760-799-5488 sosride.org

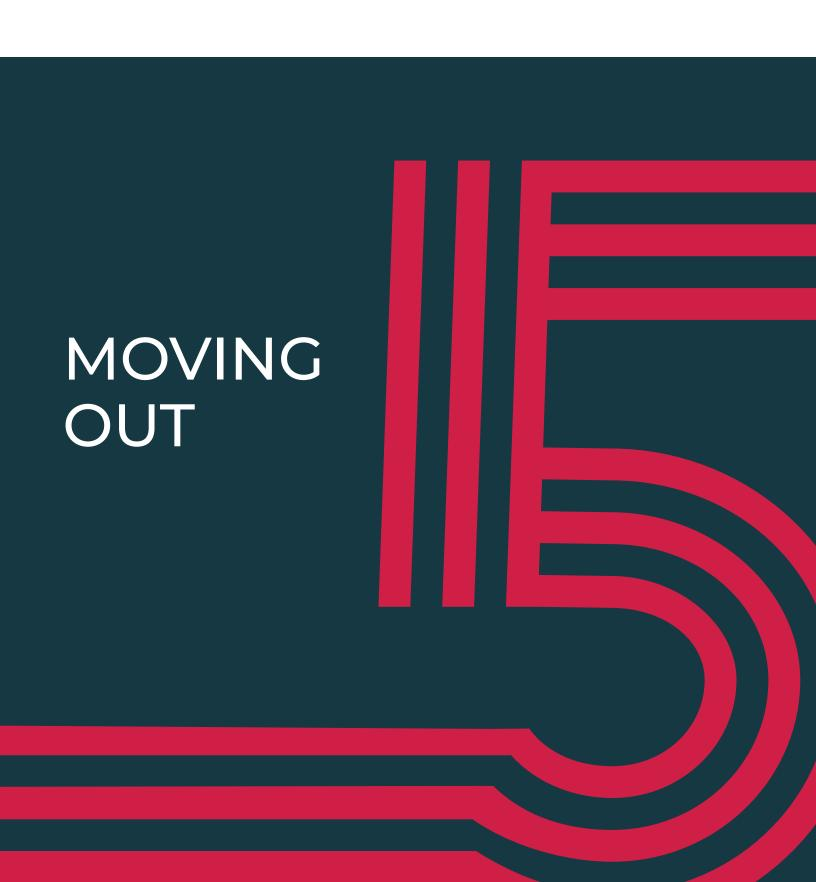
#### Food for Life 29 Palms

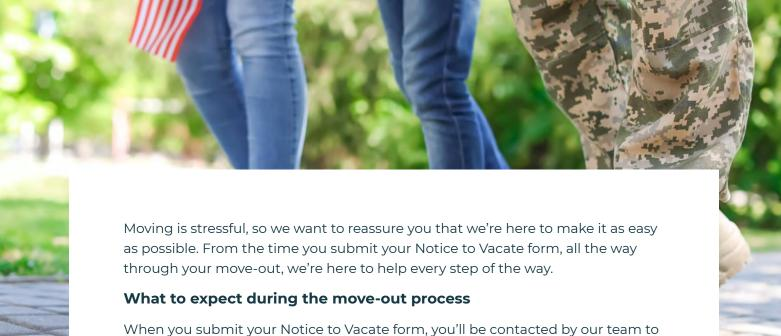
760-475-1670 www.29foodforlife.com

#### **Heart to Heart**

760-329-5018 hearttoheartps.org







When you submit your Notice to Vacate form, you'll be contacted by our team to schedule a pre-inspection, during which an LMH team member will walk with you through your home and discuss the condition of your home. We'll cover any items that need to be repaired or addressed. You will receive an estimate of the charges it will cost to repair any resident caused items. We'll schedule your final move-out inspection and communicate (if applicable) any final charges.

#### What can I get charged for at move-out?

Move-out charges vary based on the condition of your home at the time of move-out. We strive to make this part of the move-out process as transparent as possible. A copy of your community's move-out charge sheet is located in this guide, along with a list of tips to help make the inspection, as successful as possible.

#### **Move-out reminders**

- You must notify the district office of your intent to vacate in writing as soon as possible, but no less than 30 days, unless otherwise specified in your lease. Please bring your forwarding address with you. Military unit addresses are permitted.
- During pre-inspection, you'll be provided with written instructions on the cleaning requirements for the home, noting any areas needing special attention.
- Any alterations made to the home must be restored to the original condition or remain in place if previously authorized in writing by the district office.
- When you vacate your home, any personal property left in your home will be considered abandoned and may be disposed of without liability to us, subject to applicable laws. Disposal of personal property may result in additional charges.

# TIPS TO ENSURE A SMOOTH **MOVE-OUT General Cleaning Requirements Bathroom Cleaning Requirements** Completely remove all personal Remove all excessive soap scum, items from the home, storage area(s),

Dispose and recycle items in an appropriate manner.

Clean front and back yards of all rubbish, garbage, animal waste,

and so on, and remove all personal

and garage.

items.

- Any equipment or feature delivered as part of the premises (e.g., appliances, appliance parts, fixtures, hardware), must be returned intact and in proper working order.
- Original wall color must be restored. If it can not be restored, primer must be used.
- Remove all markings and stickers from ceilings, walls, and window sills.
- All windows must be closed and locked with window covering left in the closed position.

#### **Kitchen Cleaning Requirements**

- Remove all grease build-up, and wipe down all kitchen surfaces.
- Wipe appliances inside and out.
- Sweep and wet mop all hard surface floors.

- mildew, and other dirt build up from all bathroom fixtures.
- Remove shower curtain.

#### Bedroom/Living Room/Dining **Room Cleaning Requirements**

- Sweep or vacuum as appropriate to the surface.
- All closets: sweep and/or vacuum.
- All blinds: dust or wipe down.
- Ceiling fans: dust or wipe down both sides of blades.

#### Garage/Carport/Shed/Exterior **Cleaning Requirements**

- Floors: free of grease, oil, and paint.
- Clean trash containers and recycle hins
- Clean exterior doorways, porches, and patios.

#### **Fenced Yard Cleaning Requirements**

- Mow, trim, and edge grassy areas.
- Remove weeds.
- Remove potted plants.
- Remove satellite dishes.

# WHEN YOU'RE ON THE MOVE, WE'RE HERE TO HELP.

Military families move 10 times more often than civilian families: on average, about every 2 or 3 years. When duty calls, and it's time to move, we're here to help.

With more than 200 communities in 10 states, plus the District of Columbia, we're sure we have something available where you're heading. Some of our communities even have immediate availability. With no credit check or deposit required, we can reduce the stress of finding a high-quality place where you can live.

Be sure to explore <u>our blog</u> where we cover all the ins and outs relating to military moves, including how to file claims.

We understand the needs of military families and offer the services and support to help you transition to your new installation.

Now that you've experienced the Liberty Military Housing difference, we hope you'll consider living in another one of our homes. Best of all, you'll be living next door to other military families who understand the military way of life.

To find the home that's right for you, call us directly or visit <u>LiveLMH.com</u>.

# LIBERTY MILITARY HOUSING LOCATIONS



#### Navy

Annapolis (NSA)

China Lake (NAWS)

Dahlgren (NSF)

El Centro (NAF)

Fallon (NAS)

Indian Head (NSWC)

Naval Air Station Lemoore (NAS)

Little Creek (NAB/JEB)

Mechanicsburg (NSA)

Miramar (MCAS)

Naval Station Norfolk

Northwest/Portsmouth (NMC)

Oceana (NAS)

Patuxent River (NAS)

San Diego (Naval Complex)

Seal Beach (NWS)

Ventura (NBVC)

Yorktown (NWS)

#### **Marine Corps**

Albany (MCLB)

Camp Lejeune (MCB)

Camp Pendleton (MCB)

Coleville / Bridgeport (MWTC)

Kansas City (MOBCOM)

Quantico (MCB)

Thurmont

Twentynine Palms (MCAGCC)

Yuma (MCAS)

#### Army

Joint Base Lewis-McChord



## **ESTIMATED MOVE-OUT CHARGES\***

#### MCAGCC 29 Palms

#### **CLEANING CHARGES**

- Light Clean \$150.00
- Full Clean \$475.00
- Vinyl Clean 85.00 130.00
- Carpet Clean \$175.00+
- Trash Outs \$80.00+
- Satellite Removal \$50.00

#### FLOORING DMG CHARGES

- Carpet Replacement –
   Pro-Rated for Lifespan left
- Vinyl Tears \$152.00+

#### **PEST CONTROL**

• Flea treatment - \$125.00+

#### **KEY CHARGES**

- House Key \$5.00 each
- Mail Keys \$5.00 each
- **Gym Card** \$25.00 each
- Garage Remotes \$35.00 each

#### **INTERIOR REPAIRS**

 Paint/Prime -\$50.00 per wall \$125.00 per room

- Drywalls Repairs \$300.00+
- Door Trim Replacement \$45.00 each
- Door Jamb Replacement \$250.00 each
- Door Replacement \$225.00+
- Baseboard Replacement \$200.00+
- Window Sill Replacement \$75.00
- Banister Replacement \$175.00+
- Stucco/Pop-Out Repairs \$100.00 each
- Window/Door Screen Replacement \$50.00
- Sliding Glass Door Replacement \$3,000.00+
- Fire Door Replacement \$500.00

#### LANDSCAPE (BACK YARDS)

- Backyard Maintenance \$150.00-\$200.00
- Brick Paver Removal \$350.00-\$500.00
- Animal Waste Removal \$80.00-\$150.00
- Fill Holes \$80+

#### **RESURFACING**

- Countertop \$475.00
- Bath Vanity \$200.00+
- Bathtub- \$675.00
- Additional Repairs \$175.00+

Living with Liberty // 39

\*Move-out charges are billed to residents when there is damage to the property beyond normal wear and tear. Residents are only billed for the actual cost to complete the work. The figures above are estimates, which will vary based on square footage, floor plan, and severity of the damage. All move-out charges are subject to change based on the vendor used and the actual cost of the repairs or replacement.

