Penelope Sofa

Congratulations on your Penelope Sofa Wall Bed! We'll bet you didn't even know how smart you were. Of course, you are now the envy of all of your friends and neighbors, so get used to being admired. Your Penelope Sofa Wall Bed system is designed to provide a lifetime of comfort and function, so follow these instructions and you'll get along famously.

	1	

2

Remove back cushions from sofa and store.



OPENING YOUR PENELOPE WALL BED

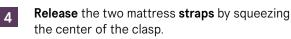
With a finger, pull out the bottom of one of the legs located in the space between the front panel and the structure of the bed. Lift up the leg about 30 degrees to release the safety latch.

Do not attempt to close the bed without releasing the safety latch. If you lift the leg too far in error, pull down on the safety latch above the leg to release.

3 Grasp either one of the legs to pull the bed down.

Make sure to **support the bed frame** for the entire descent until both legs are resting on the floor.


NOTE: The **Penelope will then be safely locked in place** in the open position.



Tuck the straps under the mattress.



Do not attempt to close the bed without releasing the safety latch. See reverse for instructions on releasing the safety latch.



Do not attempt to close the bed without releasing the safety latch.



3

4

Remove bed pillows and tuck bedding in on all sides around and under the mattress.

Latch both mattress straps over the bedding.

Release one of the safety latches. Stand at 2 the foot of the bed at either corner. Using one hand, apply gentle downward pressure on the bed while pushing down on one of the release levers with the other hand. You do not have to release both latches.

> Once properly released, the bed will be easy to lift. If you feel any resistance, let go and repeat step 2.

Oh, and did we mention: Do not attempt to close the bed without releasing the safety latch? I thought so.

Continue to lift bed frame as you walk forward toward wall. The sofa will rise as the bed frame closes.

Push bed frame into structure until you hear both safety latches above the legs "click" into place. This indicates that the bed is now fully locked.


NOTE: Your Penelope Sofa is designed so that most bedding can remain on the bed when closed. If you experience any difficulty closing the bed, your bedding might be too thick.

Have a great day!

Penelope is one of over 60 bed systems designed and made in Italy by Clei, the global leader in transforming furniture design and manufacturing for more than 50 years.

We know you'll be very happy together - Ciao!







Resource

ResourceFurniture.com

New York San Francisco Los Angeles

Washington, D.C.

Toronto Vancouver Mexico City Calgary